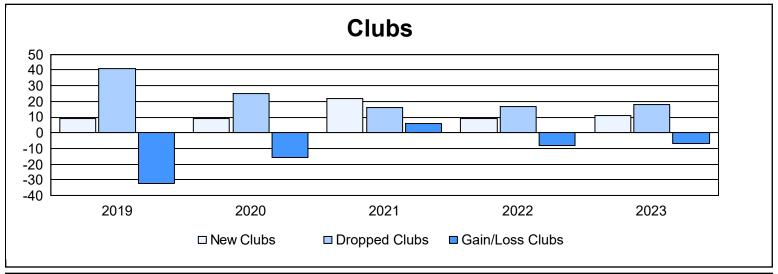
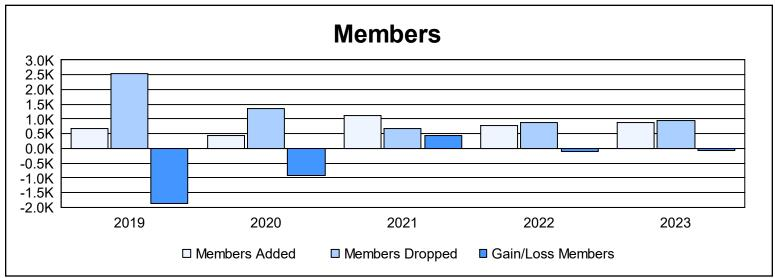
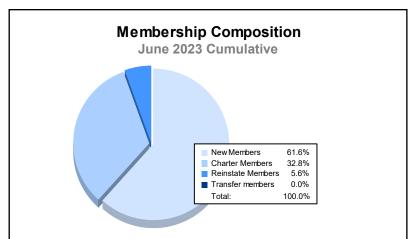
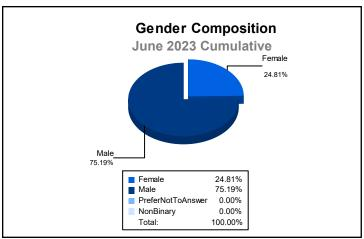
District 322C1 As of June 2023 Cumulative

Year	New Clubs	Dropped Clubs	Gain/ Loss Clubs	New Members	Charter Members	Reinstate Members	Transfer Members	Total Member Added	Total Members Dropped	Gain/ Loss Members
2018-2019	9	41	-32	203	232	42	188	665	2,552	-1,887
2019-2020	9	25	-16	186	224	33	5	448	1,369	-921
2020-2021	22	16	6	515	577	27	10	1,129	687	442
2021-2022	9	17	-8	499	234	35	5	773	869	-96
2022-2023	11	18	-7	539	287	49	0	875	958	-83
Average	12	23	-11	388	311	37	42	778	1,287	-509









MBR0065 Page 2 of 2 9/8/2023 4:12:00PM